# Meeting with Mr. McAdams

Today May 10th

From Digital Life Council



### Table of contents

### 01. Background

What problems do students face?

### **02. Survey Overview**

Opinions from students

#### **03. Potential Solutions**

Possible ways to solve this problem



# Background

So... What is the problem?

### WHAT is the problem?

### WHY DOESN'T THE WIFI WORK THIS YEAR?

Wi-Fi traffic
Frequent disconnections
Slow speed

### WHAT did we do?

Many students have been asking questions to the IT

BUT....

THE PROBLEM WAS **NOT** SOLVED

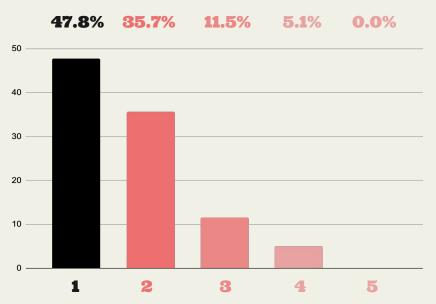


# 02. Survey Overview

Students' opinions about School Wi-Fi
Total 157 answers

## **Survey Overview**

#### The satisfaction level of Wi-Fi usage in school range from 1 to 5.



The majority of students are not satisfied with WiFi in school.

# What features of school Wifi that students are not satisfy about?



### **Slow Speed**

The students respond school Wifi is too slow to do school work.



# **Unstable** connection

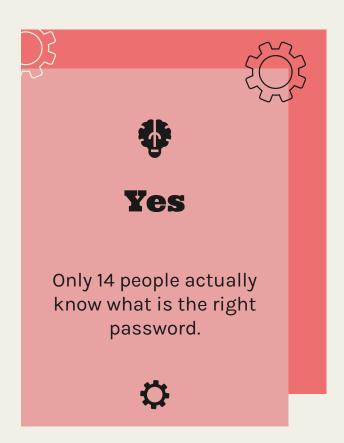
The students say the Wifi regularly kicks them out from connection.

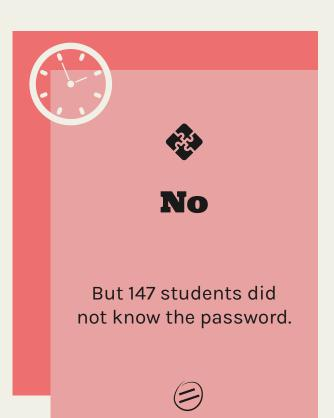


# Hard to connect

If they try to reconnect
Wifi after they kicked
out, they cannot connect
with Wifi.

According to the students response, they have problem with 3 big features of school Wifi. Therefore, they want us to improve speed of the Wifi, make the connection stronger, and make it easy to reconnects.





### Do students know the Wi-Fi passwords?

### Communication with the IT



37.6 % of the students contacted teachers or the IT.



### **Efforts**

34.9% of the students contacted more than 4 times.



### Responses

But only 8.9% were satisfied of the response.

# What made the students feel dissatisfied from the IT response?





Told the students that their macbook is the problem



Told to use own cellular data



# **O3**Potential Solutions

### **Potential Solutions**



#### Wi-Fi Zone

For the students who really need to use Wi-Fi



#### **Wi-Fi Shut Downs**

In regular intervals



#### Student 1 & 2

Dividing Wifi into two groups



### Wi-Fi Per Buildings

Ex: Wi-Fi PAC / Wi-Fi School Center

### Wi-Fi Zone

### Creating place/room where it has strong Wi-Fi

For the students who **urgently** need wifi

#### Possible options

- Cafe
- Library
- MS 2F

\*Should be the place where students can easily visit\*

### Student 1 & 2

By separating the traffic of internet connection to 2, it may improve the speed of the internet



### **Student 1**

#### Ex:

- Even number
   Grade (6, 8, 10,
   12)
- Grades 6~9 (MS)



### Student 2

#### Ex:

- Odd number (7, 9, 11)
- Grades 10~12 (SS)

# Wifi per buildings



PAC Wi-Fi



MS Wi-Fi



SC Wi-Fi

### Regular Wi-Fi shutdown

Set Wi-Fi shutdown day once or twice a week



Able to reset and recover Wi-Fi connection

# Thank you!